

NH School Administrative Unit 106 | Timberlane Regional School District

30 Greenough Road, Plaistow, NH 03865Voice: (603) 382-6119Fax: (603) 382-3334Timberlane.netTimberlaneRegionalTimberlaneRSDContinueRSD

EXECUTIVE SUMMARY

October 8, 2021

COVID Data: Rockingham County as reported by State of NH in coordination with the

NH DPHS "Indoor Face mask Recommendation"

Data as of	Test positivity Rate (Last 7 days) Minimal= <5% Moderate= 5-10% Substantial=>10%	Rate of new cases per 100K Population (last 14 days). Minimal= <50 Moderate=50-100 Substantial = >100	State identified 'Level of Community Transmission"
10/8/21	5.3%	397.4	Substantial

https://www.covid19.nh.gov/dashboard

COVID Data: Cases within the facility as reported by District Administration in

coordination with the NH DPHS "Indoor Face mask Recommendation"

cooramatio								
# of	Atkinson	Danville	Pollard	Sandown	Sandown	TRHS	TRMS	Total in
Cases/	Academy	School	School	Central / TLC	North			District schools
Cluster within last 14 days								3010013
9/24- 10/8	6 cases (5 Students, 1 staff) CLUSTER Declared by NH DPHS	3 cases (Students)	2 case (student)	0 case (student)	0 cases (Students)	7 cases (Students) 1 Outbreak declared by NH DPHS	2 cases (1 student, 1 staff)	20 cases (18 students, 2 staff) 1 Cluster 1 Outbreak

NH DPHS INDOOR FACE MASK RECOMMENDATION					
		Level of Community Transmission			
		Minimal	Moderate	Substantial	
cility	Sporadic cases without facility transmission	Optional*	Optional*	Universal ⁺	
ases within facility.	Single Cluster	Targeted	Targeted	Universal ⁺	
Cases w	Multiple clusters or a larger outbreak	Universal ⁺	Universal ⁺	Universal ⁺	

*Face mask still recommended for people who want maximal protection for themselves or others (e.g. a household member who is unvaccinated or medically vulnerable).

+Exceptions can be made for classrooms/ schools that have achieved a high (>80%) vaccination rate, or where other prevention measures can be strictly implemented (e.g. § feet of physical distancing).





30 Greenough Road, Plaistow, NH 03865Voice: (603) 382-6119Fax: (603) 382-3334Timberlane.netImage: Image: Imag

COVID Data: County and Local towns as reported by State of NH and to inform TRSD

stakeholders.

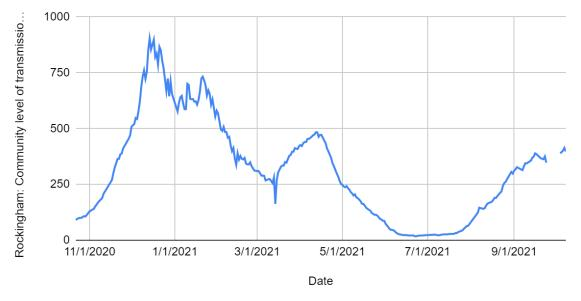
Data as of 10/8/21					
Geographical Distribution	PCR test positivity rate (last 7 days)	Rate of new cases per 100K Population (last 14 days).	Active Cases Total #	Percentage of individuals fully vaccinated	
Atkinson	<mark>4.8%</mark>	436	15	50.7%	
Danville	*	**	4	41.9%	
Plaistow	<mark>3.8%</mark>	**	14	41.3%	
Sandown	<mark>8.0%</mark>	<mark>433</mark>	15	43.6%	
Total 4 towns	Unable to calc.	Unable to Calc	48	44.4%	
Rockingham County	<mark>4.8%</mark>	<mark>397.4</mark>	692	53.4%	

* "Data Suppressed: This metric is not currently available at this time" per NH State

** "Rate Not Calculated: For towns with cumulative cases between 1-25 in the last 14 days, data limited to protect the privacy of the infected." Per NH State.

UA- Data unavailable due on state website

Rockingham: Community level of transmission- new cases per 100k pop. 14 day avg.



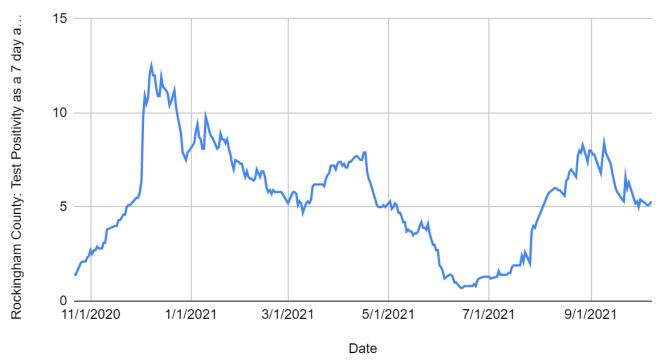
The mission of the Timberlane Regional School District is to engage all students in challenging and relevant opportunities, emphasizing high aspirations and personal growth.



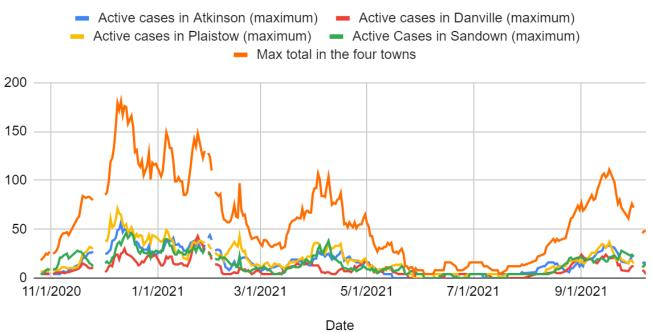
NH School Administrative Unit 106 | Timberlane Regional School District

30 Greenough Road, Plaistow, NH 03865Voice: (603) 382-6119Fax: (603) 382-3334Timberlane.netTimberlaneRegionalTimberlaneRSDContinueRSD

Rockingham County: Test Positivity as a 7 day average



Active cases in Atkinson (maximum), Active cases in Danville (maximum), Active cases in Plaistow (maximum), Active Cas...



The mission of the Timberlane Regional School District is to engage all students in challenging and relevant opportunities, emphasizing high aspirations and personal growth.