

30 Greenough Road, Plaistow, NH 03865 Voice: (603) 382-6119 Fax: (603) 382-3334

● @TimberlaneRegional

@ @ Timber lane RSD

② @TimberlaneRSD

EXECUTIVE SUMMARY

March 14, 2022

COVID Data: Rockingham County as reported by State of NH.

| Data as of | Test positivity Rate | Rate of new cases | State identified 'Level | |
|------------|---|---------------------|-------------------------|--|
| | (Last 7 days) | per 100K Population | of Community | |
| | Minimal= <5% Moderate= 5-10% Substantial=>10% | (last 14 days). | Transmission" | |
| | | Minimal= <50 | | |
| | | Moderate=50-100 | | |
| | | Substantial = >100 | | |
| 3/14/22 | <mark>3.1%</mark> | <mark>94.9</mark> | Moderate | |

https://www.covid19.nh.gov/dashboard

COVID-19 Community Level as reported by Centers for Disease Control (CDC). COVID-19 Community

Levels are a new tool to help communities decide what prevention steps to take based on the latest data. Levels can be low, medium, or high and are determined by looking at hospital beds being used, hospital admissions, and the total number of new COVID-19 cases in an area. Take precautions to protect yourself and others from COVID-19 based on the COVID-19 Community Level in your area.

3/14/2022 In Rockingham County, NH, community level is Low.

| Low | Medium | High |
|--|---|---|
| SUGGESTIONS: | SUGGESTIONS: | SUGGESTIONS: |
| -Stay up to date with COVID-19 vaccines | -If you are <u>at high risk for severe illness</u> , talk to your | -Wear a mask indoors in public |
| - <u>Get tested</u> if you have symptoms | healthcare provider about whether you need to wear a | -Stay up to date with COVID-19 vaccines |
| | mask and take other precautions | -Get tested if you have symptoms |
| | -Stay up to date with COVID-19 vaccines | -Additional precautions may be needed for |
| | - <u>Get tested</u> if you have symptoms | people at high risk for severe illness |
| | | |
| | | |

COVID Data: Cases within the facility* as reported by District Administration in

coordination with the NH DPHS "Indoor Face mask Recommendation"

| # of | Atkinson | Danville | Pollard | Sandown | Sandown | TRHS | TRMS | Total in |
|----------------|-------------|--------------|--------------|---------------|--------------|-------------|--------------|--------------------|
| Cases/ | Academy | School | School | Central / | North | | | District |
| • | | | | TLC7 | | | | schools |
| Cluster | | | | | | | | |
| within last 14 | | | | | | | | |
| days | | | | | | | | |
| 2/28/22- | 2 cases (2 | 0 cases | 1 cases | 0 cases | 0 cases | O cases (o | 0 cases | 3 cases (2 |
| 3/14/22 | students, 0 | (0 students, | (0 students, | (0 student, 0 | (0 students, | students, 0 | (0 students, | students, 1 staff) |
| 3, 1, 1, 22 | staff) | 0 staff) | 1 staff) | staff) | 0 staff) | staff) | 0 staff) | |

^{*}Please note that these numbers reflect the number of TRSD students and staff that are COVID positive and may not necessarily have been in the facility during this time period. These numbers are reported to nurses by families who may be reporting positive cases using at home testing. Therefore, these numbers may not reflect town numbers as reported on the state website which do not include home tests in the reporting numbers.



30 Greenough Road, Plaistow, NH 03865 Voice: (603) 382-6119 Fax: (603) 382-3334

⚠ Timberlane.net

f @TimberlaneRegional

@ @TimberlaneRSD

② @TimberlaneRSD

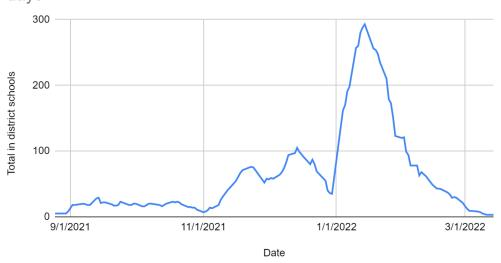
COVID Data: County and Local towns as reported by State of NH and to inform TRSD stakeholders.

| | Data as of 3/14/22 | | | | | |
|---------------|--------------------|-------------------|---------------------|--------------|-------------------|--|
| Geographical | PCR test | Antigen and | Rate of new cases | Active Cases | Percentage of | |
| Distribution | positivity | PCR test | per 100K | Total # | individuals fully | |
| | rate (last 7 | positivity | Population (last 14 | | vaccinated | |
| | days) | rate (last 7 | days). | | | |
| | | days) | | | | |
| Atkinson | <mark>6.8%</mark> | <mark>8.1%</mark> | Rate Not | 5 | 54.2% | |
| | | | Calculated** | | | |
| Danville | Suppressed* | Suppressed* | Rate Not | 1-4 | 45.7% | |
| | | | Calculated** | | | |
| Plaistow | Suppressed* | <mark>4.5%</mark> | Rate Not | 7 | 44.5% | |
| | | <u> </u> | Calculated** | | | |
| Sandown | Suppressed* | Suppressed* | Rate Not | 6 | 47.1% | |
| | | | Calculated** | | | |
| Total 4 towns | Unable to | Unable to | Unable to | 19-22 | 47.9% | |
| | Calculate | Calculate | Calculate | | | |
| Rockingham | 3.0% | 3.1% | <mark>94.9</mark> | 142 | 58.0% | |
| County | | | | | | |

^{* &}quot;Data Suppressed: For towns with metric counts between 1-4, data limited to protect the privacy of individuals.

UA- Data unavailable from state website

Total cases associated with district schools over the past 14 days



^{** &}quot;Rate Not Calculated: For towns with cumulative cases between 1-25 in the last 14 days, data limited to protect the privacy of the infected." Per NH State.



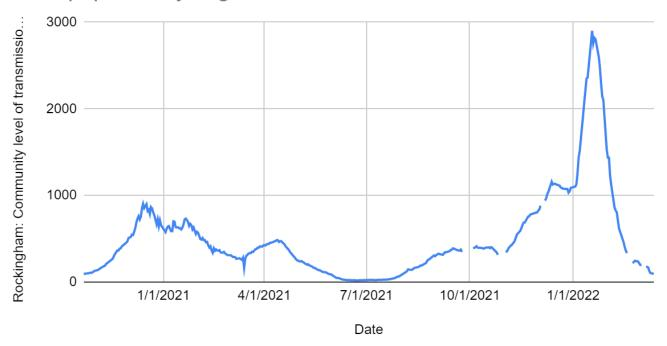
30 Greenough Road, Plaistow, NH 03865 Voice: (603) 382-6119 Fax: (603) 382-3334

⊕ @TimberlaneRegional

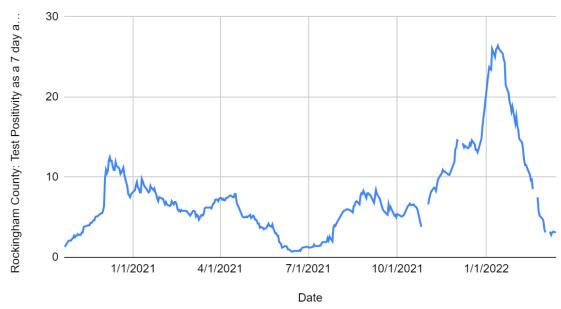
@TimberlaneRSD

2 @TimberlaneRSD

Rockingham: Community level of transmission- new cases per 100k pop. 14 day avg.



Rockingham County: Test Positivity as a 7 day average





30 Greenough Road, Plaistow, NH 03865 Voice: (603) 382-6119 Fax: (603) 382-3334

⚠ Timberlane.net

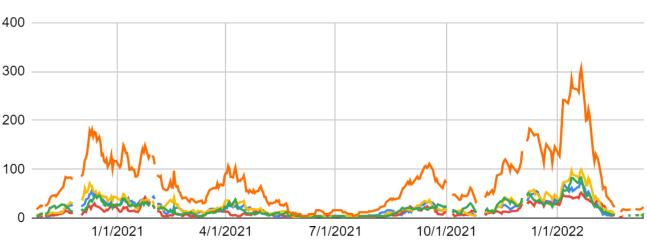
@TimberlaneRegional

@TimberlaneRSD

@TimberlaneRSD

Active cases in Atkinson (maximum), Active cases in Danville (maximum), Active cases in Plaistow (maximum), Active Cas...

- Active cases in Atkinson (maximum)
 Active cases in Danville (maximum)
 Active cases in Danville (maximum)
 Active Cases in Sandown (maximum)
 - Max total in the four towns



Date